Accentra Pellet Stove



et the warmth win you over. The Accentra will captivate you with the convenience of pellet's unwavering even heat. Seamlessly incorporate the Accentra pellet stove into your life with its elegant cast iron construction, clean lines and minimal maintenance.





Cover: Accentra shown in porcelain majolica brown with Harman Protect Cast Iron Hearth Pad Above: Accentra shown in matte black

Features

- · Clean, elegant cast iron styling
- · View fuel levels easily with tinted hopper lid
- · Less loading with 50lb hopper capacity
- · Less maintenance with large ash pan
- Elegant flame-reactive mirrored glass
- · Installation made easy with direct vent

Options

- · Matte black or porcelain majolica brown Finish
- Leg kit (matte black only)
- Harman Protect Cast Iron Hearth Pad (matte black only)
- Direct vent wall pass-through
- · Outside air kit







Key Technologies More than 35 years of engineering excellence and heating performance, distilled into these exclusive technologies.

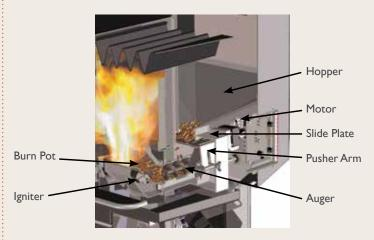


ESP Temperature Control Harman pellet stoves utilize an advanced Exhaust Sensing Probe (ESP) system to deliver precise heating control. ESP constantly monitors and adjusts heat output to maintain set room temperatures within one degree.





PelletPro™ System This patented system makes it possible to burn any grade of pellet fuel with maximum heat and efficiency. A bottom-up feed system burns each pellet completely and allows for 24-hour heating.



Accentra Specifications and Clearances

Specifications



BTU/Hr Input ² 9	,700-38,800
-----------------------------	-------------

Efficiency³...... 82%

Emissions..... 0.62g/hr

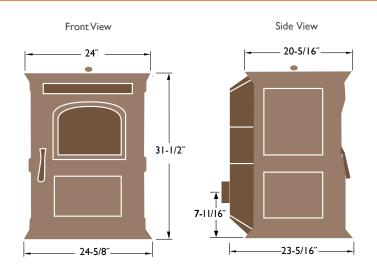
Heating Capacity⁴....... 900-2,400 sq ft

Hopper Capacity...... 50lbs

Fuel Type.....Pellet

Feed Rate......1.1-4.3lb/hr

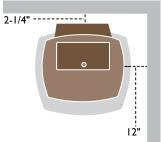
Venting Size.....3"



Clearance to Combustibles

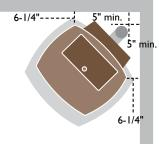
Minimum Floor Protection

 Standard Installation



Floor protection: 24-1/16" x 28-5/8" minimum

Corner Installation



Corner floor protection: 28-5/8" x 24-1/16" minimum

A Standard of Excellence

In 1979, Dane Harman used his welding skills and design talent to build his first wood stove, setting the stage for a journey full of entrepreneurial energy and innovation. Built to a Standard and Not a Price has remained an unwavering promise since that first model was constructed, and is exemplified today through Harman's multiple patents and industry awards. Harman heating solutions are built to withstand the test of time with reliable warmth and aesthetic elegance, staying true to Dane's dedication to optimal performance and engineering excellence.



Available From:



WWW.HARMANSTOVES.COM



HAR-1102U-0317

LIMITED LIFETIME WARRANTY5

The strongest in the industry, Harman provides a limited lifetime warranty on most important aspects: firebox and heat exchanger.

'Trim kit and tile accents required to complete the stove. 'EPA tested input 'Meighted Average LHY (Low Heating Yalue) Efficiency. 'See your local authorized Harman dealer for help in determining the product that best suits your heating needs based on climate and home efficiency. 'For full warranty details, visit www harmantows const.

Actual product appearance, including flame, may differ from image. Tested by OMNI-Test Laboratories/ASTM E 1509-04, ULC/ORD-C1482-H1990, ULC-5627-00, OAR 814-23-900 through 814-23-990, Mobile Home Approved. Product specifications and pricing subject to change without notice. The images and descriptions in this brochure are provided to assist you in product selection only. Fuel density and pelle shape may affect hopper capacity. But's may vary depending on type of fuel used. Refer to installation manual for complete clearance requirements and specifications. Fireplace, store and insert surfaces get extremely HOI and can cause severe burns if touched. Keep a safe distance away. To learn more visit www.harmanstoves.com/fireplaces/store.